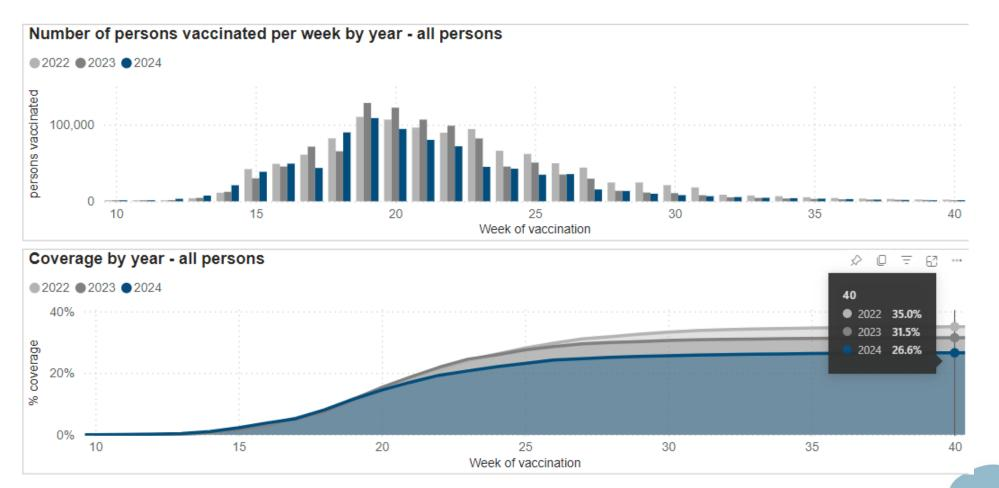


## 2024 Influenza Vaccination Coverage

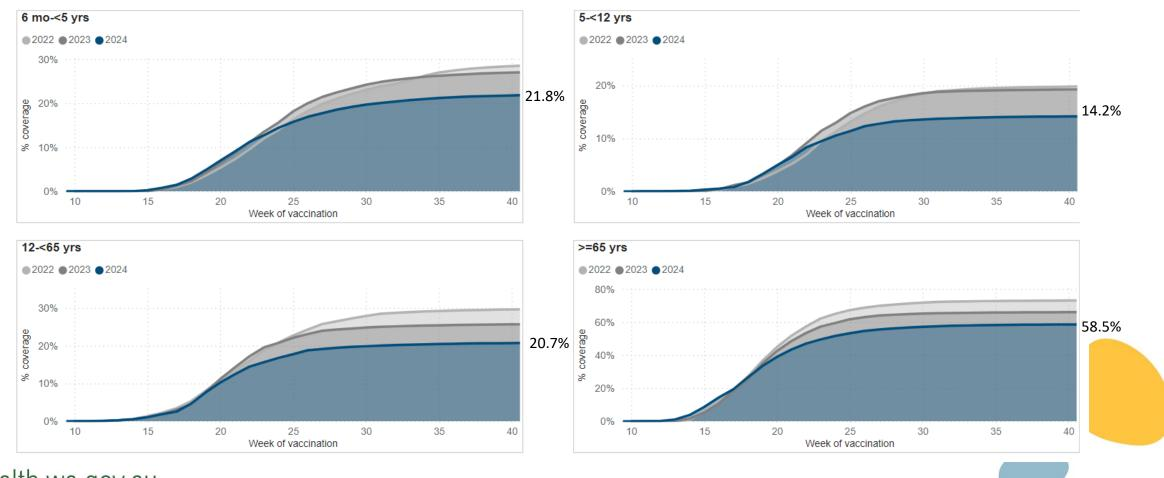
Rachel Foong
Senior Epidemiologist
Immunisation Program



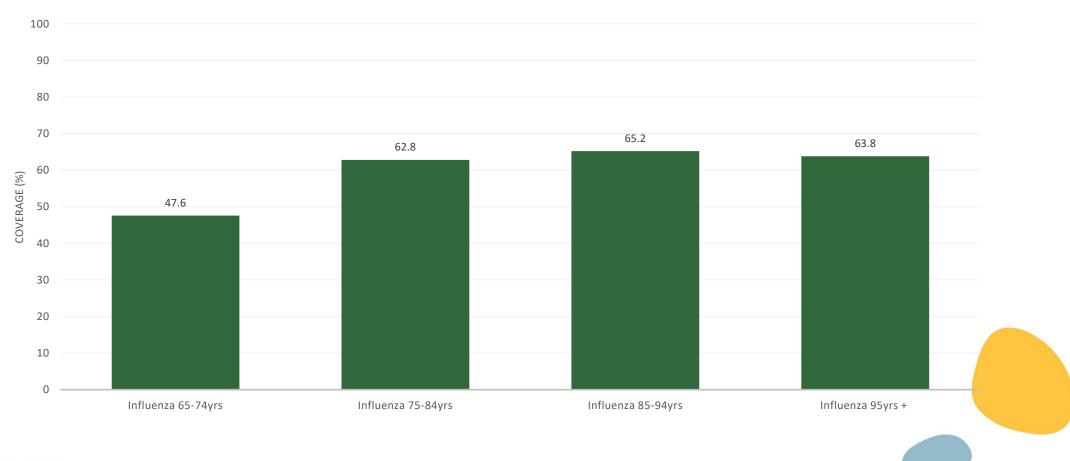
### WA Influenza Vaccination Coverage



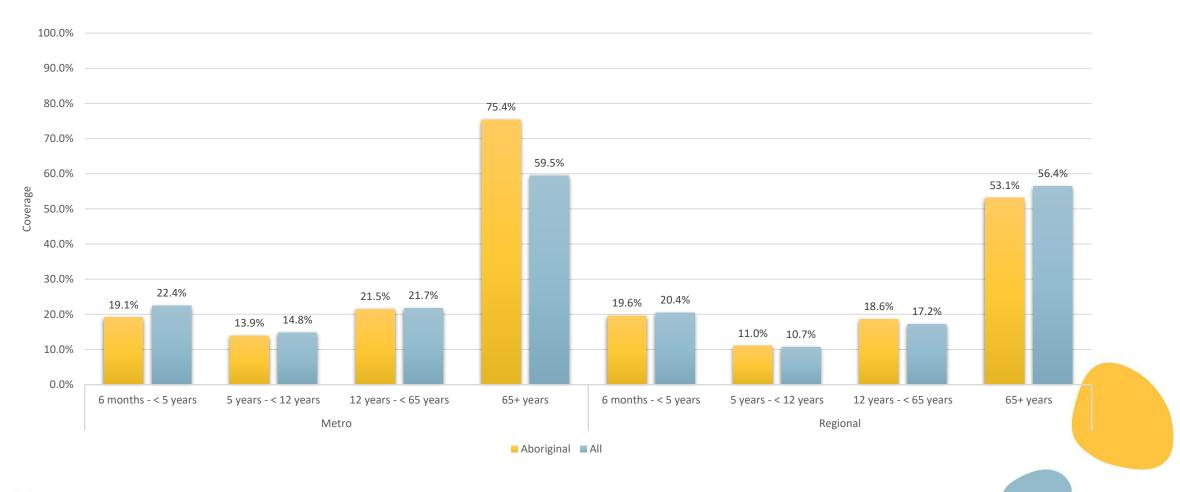
## Coverage by age cohort



# Coverage in older adults



# Coverage by Aboriginal status and Area



### National coverage

#### All people

dates.

	ACT	NSW	VIC	QLD	SA	WA	TAS	NT	AUS
6 mo - < 5 yrs	47.7	24.5	29.8	22.1	26.9	22.0	29.4	32.6	25.8
5 - < 15 yrs	21.8	13.1	15.0	13.9	14.5	13.1	14.0	13.3	14.0
15 - < 50 yrs	30.5	19.1	23.0	18.7	23.3	17.1	22.7	21.0	20.4
50 - < 65 yrs	42.6	30.8	34.6	32.6	37.1	29.2	39.6	25.2	32.7
≥ 65 yrs	65.2	58.4	61.8	60.8	66.5	58.5	67.7	33.9	60.5

#### **Aboriginal and Torres Strait Islander people**

	ACT	NSW	VIC	QLD	SA	WA	TAS	NT	AUS
6 mo - < 5 yrs	34.2	17.5	21.2	15.4	17.0	16.5	23.0	33.4	18.3
5 - < 15 yrs	16.1	11.7	11.6	11.7	12.5	10.3	12.4	21.7	12.3
15 - < 50 yrs	24.4	16.7	18.6	15.9	18.6	13.7	18.9	29.2	17.6
50 - < 65 yrs	45.3	37.5	38.5	36.2	38.5	31.0	46.5	42.3	37.3
≥ 65 yrs	65.2	62.2	63.0	60.2	60.3	51.3	70.3	42.8	59.4

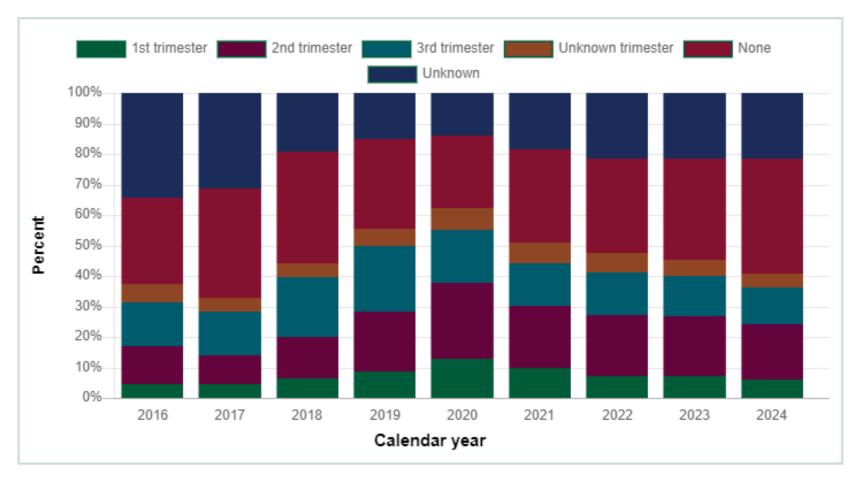
<sup>\*</sup> Year-to-date (YTD) coverage calculated using vaccinations given 1 March - 31 August 2024 (inclusive). AIR data as at 8 September 2024.







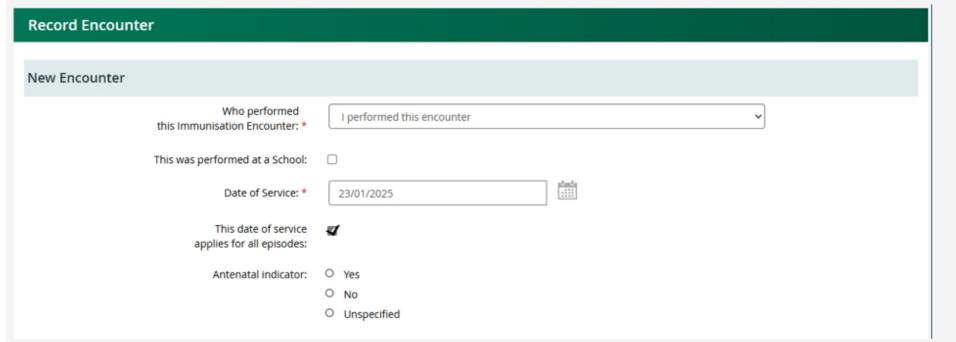
### Antenatal immunisation





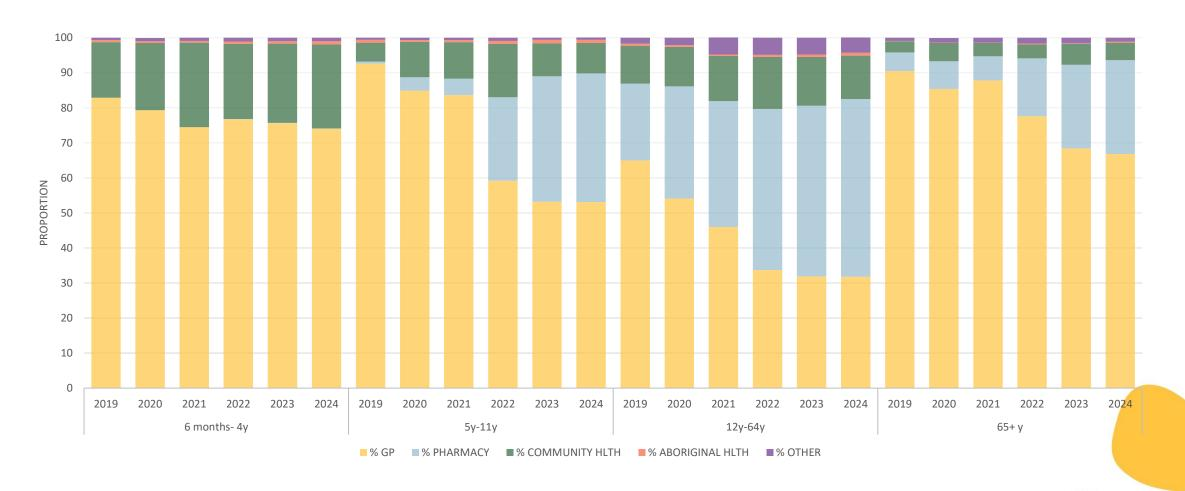
### Recording antenatal immunisation

 Legislative changes under the AIR Act 2015 require mandatory antenatal reporting from 1 March 2025.



**Note:** Where the individual is a female aged 10–65 years, the 'Unspecified' option will not be listed (effective from 1 March 2025).

### Immunisation Providers



## **Key Points**

- Influenza vaccination coverage declined in 2024 across all ages.
- Of concern is the low coverage in vulnerable cohorts, including pregnant people.
- GPs administered close to 50% of influenza vaccines in 2024.
   GPs are the preferred provider by children < 5 years and persons > 65 years; the proportion of pharmacy administrations are increasing.